TWO-STAGE PRESSURE REGULATOR



• Gas Liquid

DiaphragmPiston



Non-Venting

Max Inlet: 300bar (4,350psi)

Max Outlet: 25bar (360psi)

Cv 0.06



INTRODUCING THE TS-300...

The TS-300 is a two-stage diaphragm-sensed pressure regulator, providing stable pressure control under decaying inlet conditions.

The first stage of the regulator is preset at the factory and locked to prevent alteration. The second stage of the regulator, with a PCTFE seat as standard, can be adjusted by the user between various outlet pressures within the range.

SPECIFICATION

Max Rated Inlet Pressure	300bar (4,350psi)
Outlet Ranges	Up to 25bar (360psi)
Design Proof Pressure	150% max WP
Seat Leakage	In accordance with ANSI/FCI 70-3
Weight	1.5kg (3.3lbs)

STANDARD MATERIALS OF CONSTRUCTION

PART	MATERIALS
Body and Bonnet	AISI 316 / 316L Stainless Steel
	(UNS S31600 / S31603)
Main Valve Pin	AISI 316 / 316L Stainless Steel
	(UNS S31600 / S31603)
Soft Seat	PEEK™ or PCTFE
Valve Spring	Inconel® X750
Diaphragm	Inconel® X750
Handwheel	Nylon
'O'-Ring Seals	FKM / FPM
Loading Spring	AISI 302 Stainless Steel (UNS S30200)
Filter	40 Microns

FEATURES AND BENEFITS

METAL-TO-METAL SEATING DIAPHRAGM

High working pressure, wide temperature range and good chemical compatibility.

0.04% DECAYING PRESSURE EFFECT

> Stable outlet pressure under varying inlet conditions.

'INTERSTAGE' RELIEF VALVE OPTION

> Ability to protect first stage from over pressurisation.

40 MICRON INLET **FILTER**

> First stage soft seat protection from system contamination.

Product availability and specifications contained herein are subject to change without notice. Consult local distributor or factory for potential revisions and/or service related issues Pressure Tech Ltd support with product selection recommendations only - it is the users responsibility to ensure the product is suitable for their specific application requirements.





PRESSURE TECH LTD

Unit 24, Graphite Way, Hadfield, Glossop, Derbyshire, UK, SK13 1QH

T +44 (0)1457 899 307

E info@pressure-tech.com

W www.pressure-tech.com

TWO-STAGE PRESSURE REGULATOR



• Gas Liquid

DiaphragmPiston

Self-Venting

Non-Venting

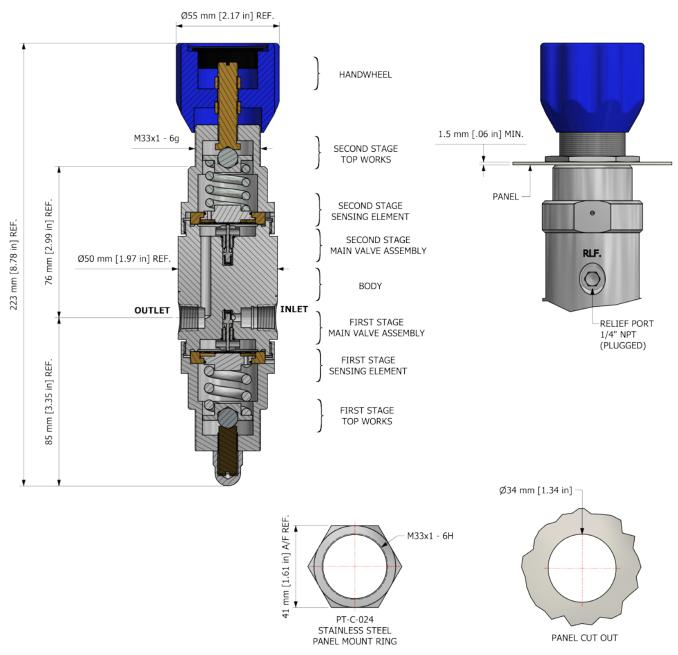
Max Inlet: 300bar (4,350psi)

Max Outlet: 25bar (360psi)

Cv 0.06

DRAWINGS AND INSTALLATION DIMENSIONS

Dimensions shown for 1/4" NPT option - please contact the office for additional connection options.



All gauge ports are 1/4" NPT as standard.

Product availability and specifications contained herein are subject to change without notice. Consult local distributor or factory for potential revisions and/or service related issues Pressure Tech Ltd support with product selection recommendations only - it is the users responsibility to ensure the product is suitable for their specific application requirements





TWO-STAGE PRESSURE REGULATOR



• Gas Liquid

• Diaphragm Piston





Non-Venting

Max Inlet: 300bar (4,350psi)

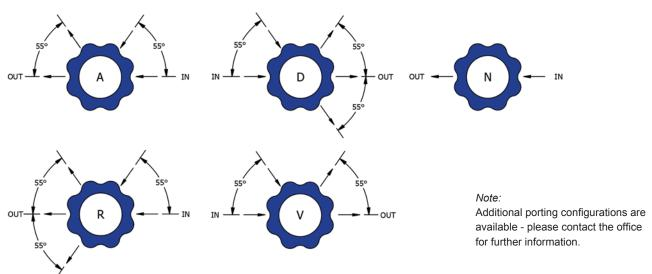
Max Outlet: 25bar (360psi)

Cv 0.06

FLOW CURVE

Please contact the office for further information.

PORTING CONFIGURATIONS



Product availability and specifications contained herein are subject to change without notice. Consult local distributor or factory for potential revisions and/or service related issues Pressure Tech Ltd support with product selection recommendations only - it is the users responsibility to ensure the product is suitable for their specific application requirements.





TWO-STAGE PRESSURE REGULATOR



• Gas Liquid

DiaphragmPiston

Self-Venting

Non-Venting

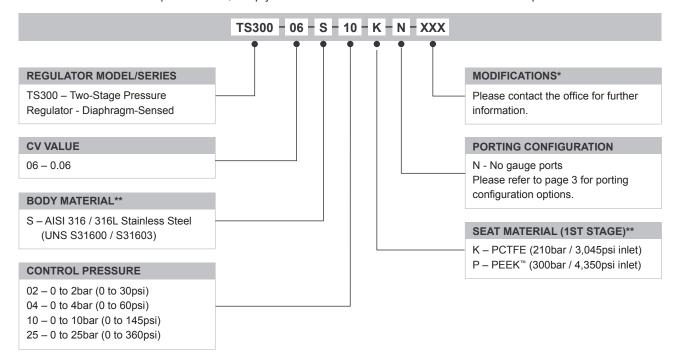
Max Inlet: 300bar (4,350psi)

Max Outlet: 25bar (360psi)

Cv 0.06

ORDERING INFORMATION

To build a Pressure Tech part number, simply combine the characters identified below in sequence:



OPTIONAL EXTRAS PART NUMBER DESCRIPTION Service Kit SRK-TS300-06-U-K-M2-V PCTFE SEAT and FKM/FPM seals SRK-TS300-06-U-P-M2-V PEEK™ SEAT and FKM/FPM seals Service Kit Panel Mounting Ring PT-C-024 Ancillary equipment also available

TRADEMARKS: PEEK™ is a trademark of Victrex PLC

Inconel® is a registered trademark of Inco Alloys International

- * Where applicable
- ** Other materials may be available please contact the office

Product availability and specifications contained herein are subject to change without notice. Consult local distributor or factory for potential revisions and/or service related issues Pressure Tech Ltd support with product selection recommendations only - it is the users responsibility to ensure the product is suitable for their specific application requirements





PRESSURE TECH LTD

Unit 24, Graphite Way, Hadfield, Glossop, Derbyshire, UK, SK13 1QH

T +44 (0)1457 899 307

E info@pressure-tech.com

W www.pressure-tech.com

